

MULTI-COLOR SPECIFICATION FOR SMD 2121BLC

MC-S2121BLC

FEATURES: • Size (mm):2.1×2.1×1.0

• Surface not reflective

• Pb-free Reflow soldering Application

• RoHS Compliant



Web: www.mc-oe.com

1. SPECIFICATIONS

1.1 Absolute Maximum Ratings (Ta=25°C)

Item	Symbol Absolute Maximum Rating			iting	Unit	
	Буппрог	Red	Green	Blue	Offic	
Forward Current	I_{F}	20	20	20	mA	
Pulse Forward Current	I_{FP}	100	100	100	mA	
Reverse Voltage	V_R	5	5	5	V	
Power dissipation	P_D	40	68	68	mW	
Operating Temperature	T _{opr}	-30 to +85	-30 to +85	-30 to +85	°C	
Storage Temperature	T_{stg}	-40 to +100	-40 to +100	-40 to +100	°C	

^{*} $I_{\mbox{\tiny FP}}$ conditions with pulse width ${\le}10\mbox{ms}$ and duty cycle ${\le}10\%.$

1.2 Optical and Electrical Characteristics (Ta=25°C)

Item	Symbol Condition	Condition	Red		Green		Blue		Unit
		Condition	Min	Max	Min	Max	Min	Max	Offic
		R I _F =8mA							
Forward Voltage	V _F	G I _F =5mA	-	2.3	-	3.3	-	3.3	V
		B I _F =3mA							
Reverse Current	I_R	V _R =5V		1		1		1	μΑ
Wavelength	,	R I _F =8mA	615	630	510	530	460	480	
	λ_D G I_F =5mA B I_F =3mA	5nm per Bin		3nm per Bin		3nm per Bin		nm	
	R I _F =8mA	R I _F =8mA	50	90	180	260	15	30	
Luminous Intensity	I_{V}	$G I_F=5mA$ $B I_F=3mA$	Тур	.70	Тур	.220	Тур	0.25	mcd

^{*} A: Not Reflective Surface.

^{*} Each Bin: $I_V(Max):I_V(Min) \le 1.2$.

^{*} Tolerance of measurements of the Forward Voltage is $\pm 0.05 \text{V}.$

^{*} Tolerance of measurements of the Luminous Intensity is $\pm 5\%$.

^{*} Tolerance of measurements of the Wavelength is ± 0.5 nm.



Hangzhou Multi-Color Optoelectronics Co., Ltd Address: No. 300, The 10th Avenue, East HETZ, Hangzhou, China Tel: 0571-86708389 Fax: 0571-86708340 Web: www.m

Web: www.mc-oe.com

2. RELIABILITY

2.1 Test Items and Results

Test Item	Standard Test Method	Test Conditions	Test Duration	Units Failed/Tested
Resistance to Soldering Heat (Reflow Soldering)	JEITA ED-4701 300 301	Tsld=260°C,10sec. Precondition:30°C 70%RH,168hrs	2times	0/100
Temperature Cycle		-65°C~150°C 15min. 15min. (30min./cycle)	200cycles	0/100
Temperature Cycle	JEITA ED-4701 100 105	-40°C~25°C~100°C~25°C 30min. 5min. 30min. 5min	100cycles	0/100
Moisture Resistance (Cyclic)	JEITA ED-4701 200 203	25°C~65°C~-10°C 90%RH, 24hr per cycle	10cycles	0/100
High Temperature Storage	JEITA ED-4701 200 201	Ta=100°C	500hrs	0/100
Temperature Humidity Storage		Ta=85°C,RH=85%	500hrs	0/100
Low Temperature Storage	JEITA ED-4701 200 202	Ta=-40°C	500hrs	0/100
Room Temperature Operating Life		Ta=25°C, I _F =15mA	1000hrs	0/10
Temperature Humidity Operating Life		Ta=85°C,RH=85% I _F =15mA	500hrs	0/10
Low Temperature Operating Life		Ta=-30°C, I _F =15mA	1000hrs	0/10

NOTES:

Measurements are performed after allowing the LEDs to return to room temperature.

2.2 Criteria for Judging Damage

Itam	Symbol	Took Conditions	Criteria for Judgement		
Item		Test Conditions	Min.	Max.	
		R I _F =8mA			
Forward Voltage	V_{F}	G I _F =5mA	-	U.S.L.×1.1	
		B I _F =3mA			
Reverse Current	\mathbf{I}_{R}	V _R =5V	-	U.S.L.×2.0	
		R I _F =8mA			
Luminous Intensity	I_{V}	G I _F =5mA	L.S.L. ×0.8	-	
		B $I_F=3mA$			

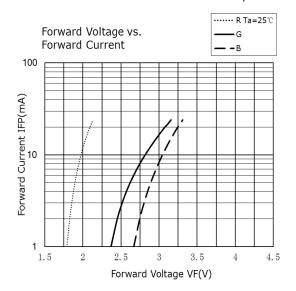
U.S.L.: Upper Standard Level

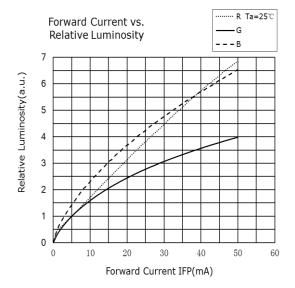
L.S.L.: Lower Standard Level

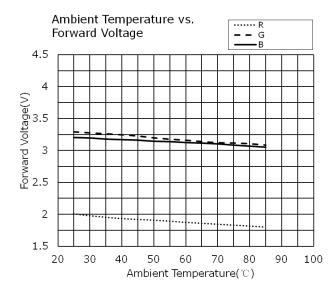


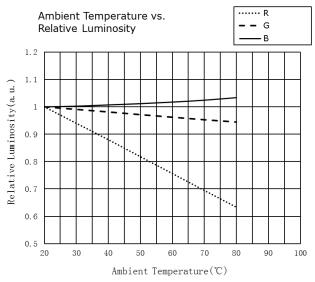
3. TYPICAL ELECTRICAL CHARACTERISTICS CURVES

All characteristics shown are for reference only and are not guaranteed.







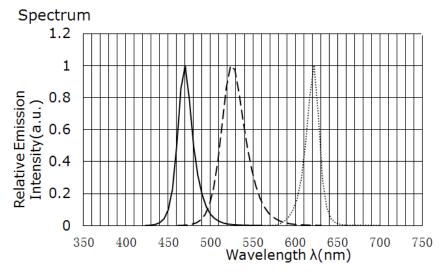


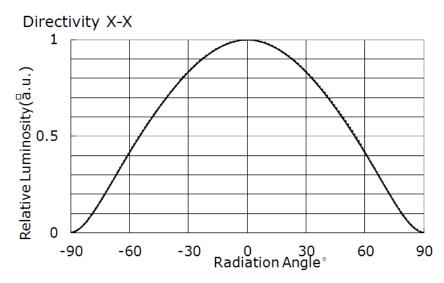


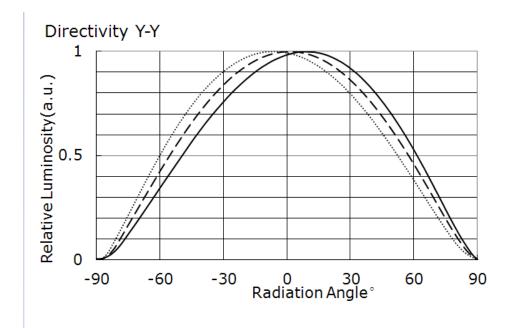
Tel: 0571-86708389 **Fax**: 0571-86708340 **Web**: <u>www.mc-oe.com</u>

4. TYPICAL OPTICAL CHARACTERISTICS CURVES

All characteristics shown are for reference only and are not guaranteed.







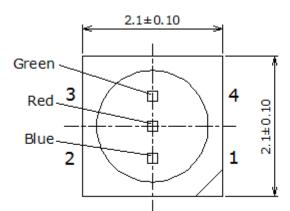
(Unit: mm, Tolerance: ±0.2)

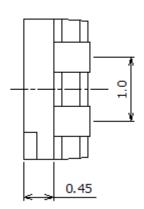


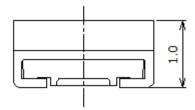
Web: www.mc-oe.com

5. OUTLINE DIMENSIONS AND MATERIALS

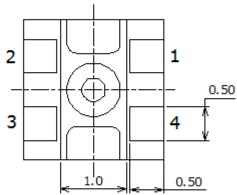
This product complies with RoHS Directive.

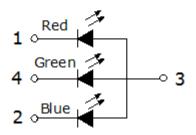






Item	Description		
Package Materials	Black Heat-Resistant Polymer		
Package Upper Surface	Black		
Color	DIdCK		
Encapsulating Resin	Enougy Desig(With diffuser)		
Materials	Epoxy Resin(With diffuser)		
Electrodes Materials	Ag-plated Copper Alloy		



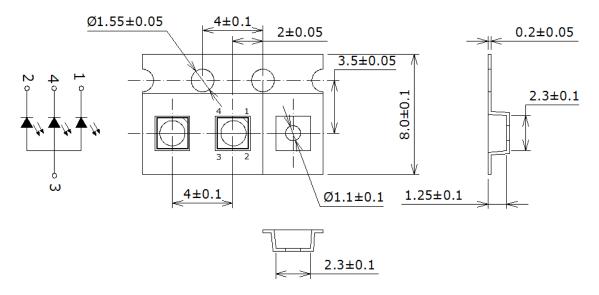


Hangzhou Multi-Color Optoelectronics Co., Ltd Address: No. 300, The 10th Avenue, East HETZ, Hangzhou, China

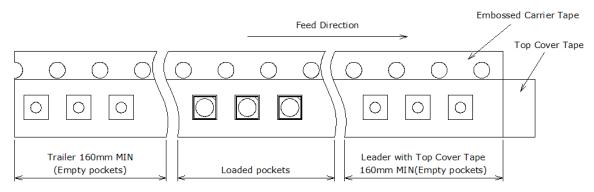
Tel: 0571-86708389 Fax: 0571-86708340 Web: www.mc-oe.com

6. TAPE AND REEL DIMENSIONS

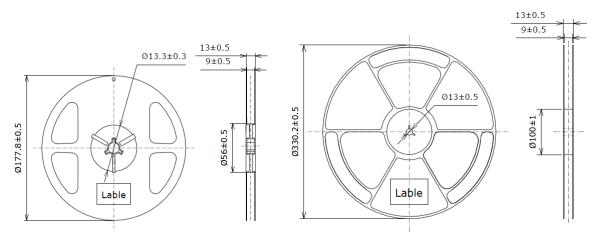
Tape: (Unit: mm)



Trailer and Leader:



Reel:



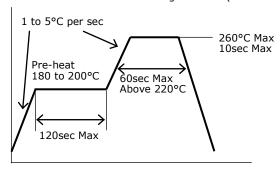
Quantity per reel=3500pcs

Quantity per reel=12000pcs



7. SOLDERING

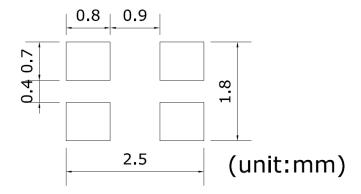
• Recommended Reflow Soldering Condition(Lead-free Solder)



• Recommended Hand Soldering Condition

Temperature	350°C Max		
Soldering Time	3sec Max		

• Recommended Soldering Pad Pattern



- * This LED is designed to be reflow soldered on to a PCB. If dip soldered, Multi Color cannot guarantee its reliability.
- * Reflow soldering must not be performed more than twice. Hand soldering must not be performed more than once.
- * Avoid rapid cooling. Ramp down the temperature gradually from the peak temperature.
- * Nitrogen reflow soldering is recommended. Air flow soldering conditions can cause optical degradation, caused by heat and/or atmosphere.
- * Repairing should not be done after the LEDs have been soldered. When repairing is unavoidable, a double-heat soldering iron should be used.

It should be confirmed beforehand whether the characteristics of the LEDs will or will not be damaged by repairing.

- * When soldering, do not apply stress to the LED while the LED is hot.
- * This product can differ in optical characteristics depending on the number of reflow cycles.

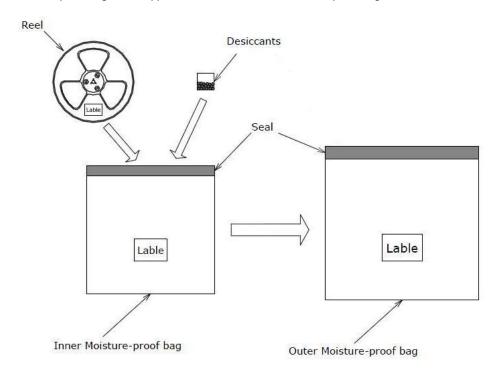
In a single display, only LEDs with same number of reflow cycles should be used regardless of the application type, such as rental and/or permanent installations.



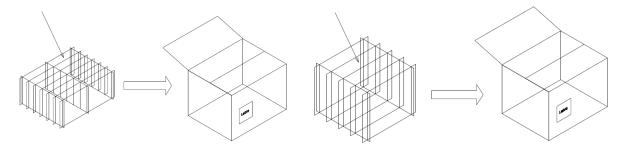
8. PACKAGING - TAPE & REEL

Reels are shipped with desiccants in heat-sealed inner moisture-proof bags.

Inner moisture-proof bags are shipped in heat-sealed outer moisture-proof bags.



Outer moisture-proof bags are packed in cardboard boxes with corrugated partitions.



* The Label shows: P/O NO., TYPE, QTY, IV, VF, WLD.

- Reel (\$\phi 330)
- * Products shipped on tape and reel are packed in moisture-proof bag.
 - They are shipped in cardboard boxes to protect them from external forces during transportation.

Reel (\$177.8)

- $\ensuremath{^{*}}$ Do not expose to water, the box is not water-resistant.
- * Using an original packaging material or equivalent in transit is recommended.

Hangzhou Multi-Color Optoelectronics Co., Ltd

Address: No. 300, The 10th Avenue, East HETZ, Hangzhou, China

8. STORAGE CONDITIONS

•Before opening the package, must check if the package bag is well packaged or damaged.

If the package is damaged, please return back to Multi-Color.

•After opening the package:

After this bag is opened, devices that will be subjected to infrared reflow, vapor-phase reflow, or equivalent processing Must be:

- a) Mounted within 24 hours at factory condition of ≤30°C /60%RH.
- b) If unused LEDs remain, please return these LEDs back to Multi-Color.
- •The LEDs must be used within 6 months.

The LEDs should be kept at less than 30°C and less than 60%RH.

9. STATIC ELECTRICITY

• Static electricity or surge voltage damages the LEDs.

It is recommended that a wrist band or an anti-electrostatic glove be used when handing the LEDs.

• All devices equipment and machinery must be properly grounded. It is recommended that precautions be taken against surge voltage to the equipment that mounts the LEDs.