

Hangzhou Multi-Color Optoelectronics Co., Ltd Address: No. 300, The 10<sup>th</sup> Avenue, East HETZ, Hangzhou, China **Tel**: 0571-86708389 **Fax**: 0571-86708340 Web: www.mc-oe.com

# **MULTI-COLOR** SPECIFICATION FOR SMD 2121WB

# MC-S2121WB

FEATURES: • Size (mm):2.1×2.1×1.1

• Surface not reflective

• High Contrast

• Pb-free Reflow soldering Application

• RoHS Compliant



Hangzhou Multi-Color Optoelectronics Co., Ltd Address: No. 300, The 10<sup>th</sup> Avenue, East HETZ, Hangzhou, China Tel: 0571-86708389 Fax: 0571-86708340 Web: www.m

Web: www.mc-oe.com

#### 1. SPECIFICATIONS

### 1.1 Absolute Maximum Ratings (Ta=25°C)

Item	Symbol	Ab	Unit		
item		Red	Green	Blue	Offic
Forward Current	$I_{F}$	20	20	20	mA
Pulse Forward Current	$I_{FP}$	100	100	100	mA
Reverse Voltage	$V_R$	5	5	5	V
Power dissipation	P <sub>D</sub>	40	68	68	mW
Operating Temperature	T <sub>opr</sub>	-30 to +85	-30 to +85	-30 to +85	°C
Storage Temperature	T <sub>stg</sub>	-40 to +100	-40 to +100	-40 to +100	°C

<sup>\*</sup>  $I_{\mbox{\tiny FP}}$  conditions with pulse width  $\leq 10 \mbox{ms}$  and duty cycle  $\leq 10 \%$ .

#### 1.2 Optical and Electrical Characteristics (Ta=25°C)

Thoma	Symbol Condition	Red		Green		Blue		l lait	
Item		Condition	Min	Max	Min	Max	Min	Max	Unit
		R I <sub>F</sub> =20mA							
Forward Voltage	$V_{\scriptscriptstyle F}$	G I <sub>F</sub> =15mA	1.75	2.45	2.5	3.5	2.5	3.5	V
		B I <sub>F</sub> =10mA							
Reverse Current	$I_R$	V <sub>R</sub> =5V		1		1		1	μΑ
		R I <sub>F</sub> =20mA	615	630	510	530	460	480	
Wavelength	$\lambda_{D}$	G $I_F=15mA$ B $I_F=10mA$	5nm per Bin		3nm per Bin		3nm per Bin		nm
		R I <sub>F</sub> =20mA	40	60	90	150	18	26	
Luminous Intensity	I <sub>V</sub>	G I <sub>F</sub> =15mA			T 100				mcd
B I <sub>F</sub> =10mA		Typ.50		Typ.120		Typ.22			

<sup>\*</sup> A: Not Reflective Surface.

<sup>\*</sup> Each Bin:  $I_V(Max):I_V(Min) \le 1.2$ .

<sup>\*</sup> Tolerance of measurements of the Forward Voltage is  $\pm 0.05$ V.

<sup>\*</sup> Tolerance of measurements of the Luminous Intensity is  $\pm 5\%$ .

<sup>\*</sup> Tolerance of measurements of the Wavelength is  $\pm 0.5$ nm.



Hangzhou Multi-Color Optoelectronics Co., Ltd Address: No. 300, The 10<sup>th</sup> Avenue, East HETZ, Hangzhou, China Tel: 0571-86708389 Fax: 0571-86708340 Web: www.m Web: www.mc-oe.com

### 2. RELIABILITY

#### 2.1 Test Items and Results

Test Item	Standard Test Method	Test Conditions	Test Duration	Units Failed/Tested
Resistance to Soldering Heat (Reflow Soldering)	JEITA ED-4701 300 301	Tsld=260°C,10sec. Precondition:30°C 70%RH,168hrs	2times	0/100
Temperature Cycle		-65°C~150°C 15min. 15min. (30min./cycle)	200cycles	0/100
Temperature Cycle	JEITA ED-4701 100 105	-40°C~25°C~100°C~25°C 30min. 5min. 30min. 5min	100cycles	0/100
Moisture Resistance (Cyclic)	JEITA ED-4701 200 203	25°C~65°C~-10°C 90%RH, 24hr per cycle	10cycles	0/100
High Temperature Storage	JEITA ED-4701 200 201	Ta=100°C	500hrs	0/100
Temperature Humidity Storage		Ta=85°C,RH=85%	500hrs	0/100
Low Temperature Storage	JEITA ED-4701 200 202	Ta=-40°C	500hrs	0/100
Room Temperature Operating Life		Ta=25°C, I <sub>F</sub> =15mA	1000hrs	0/10
Temperature Humidity Operating Life		$Ta=85^{\circ}C,RH=85\%$ $I_F=15mA$	500hrs	0/10
Low Temperature Operating Life		Ta=-30°C, I <sub>F</sub> =15mA	1000hrs	0/10

NOTES:

Measurements are performed after allowing the LEDs to return to room temperature.

#### 2.2 Criteria for Judging Damage

Itom	Complete	Took Conditions	Criteria for Judgement		
rtem	Item Symbol Test Condition		Min.	Max.	
		R I <sub>F</sub> =20mA			
Forward Voltage	$V_{F}$	G I <sub>F</sub> =15mA	-	U.S.L.×1.1	
		B I <sub>F</sub> =10mA			
Reverse Current	$I_R$	V <sub>R</sub> =5V	-	U.S.L.×2.0	
		R I <sub>F</sub> =20mA			
Luminous Intensity	$I_{V}$	G I <sub>F</sub> =15mA	L.S.L. ×0.8	-	
		B I <sub>F</sub> =10mA			

U.S.L.: Upper Standard Level

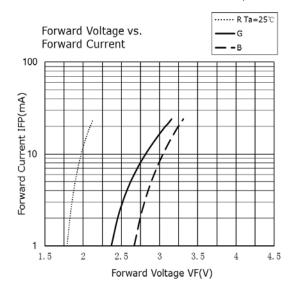
L.S.L.: Lower Standard Level

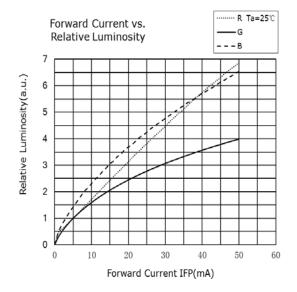


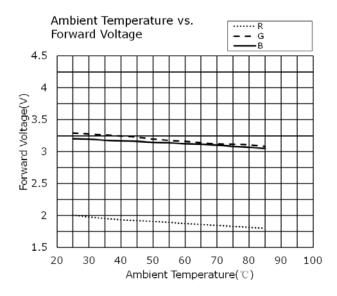
Address: No. 300, The 10<sup>th</sup> Avenue, East HETZ, Hangzhou, China

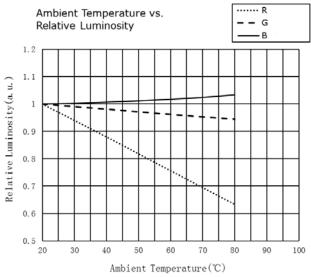
## 3. TYPICAL ELECTRICAL CHARACTERISTICS CURVES

All characteristics shown are for reference only and are not guaranteed.









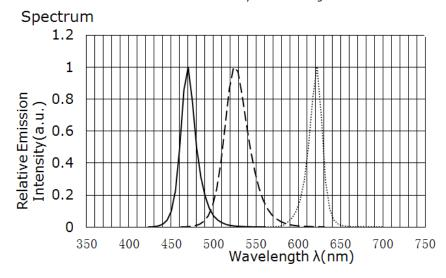


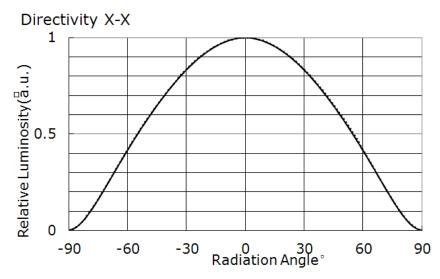
Hangzhou Multi-Color Optoelectronics Co., Ltd Address: No. 300, The 10<sup>th</sup> Avenue, East HETZ, Hangzhou, China

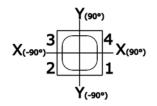
**Tel**: 0571-86708389 Fax: 0571-86708340 Web: www.mc-oe.com

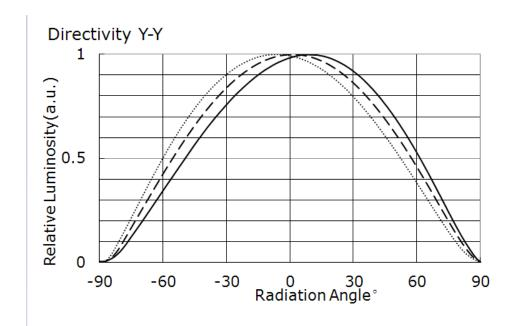
#### 4. TYPICAL OPTICAL CHARACTERISTICS CURVES

All characteristics shown are for reference only and are not guaranteed.









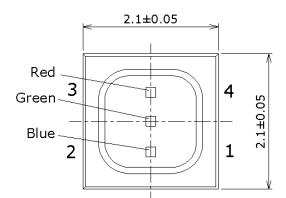
(Unit: mm, Tolerance: ±0.2)

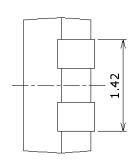


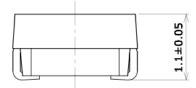
Web: www.mc-oe.com

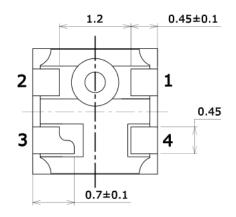
# 5. OUTLINE DIMENSIONS AND MATERIALS

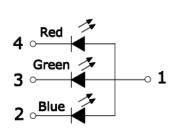
This product complies with RoHS Directive.











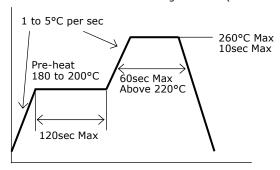
Item	Description	
Package Materials	Black Heat-Resistant Polymer	
Package Upper Surface	Black	
Color		
Encapsulating Resin	Epoxy Resin(With diffuser)	
Materials	Lpoxy Resin(With diffuser)	
Electrodes Materials	Ag-plated Copper Alloy	



Address: No. 300, The 10<sup>th</sup> Avenue, East HETZ, Hangzhou, China

#### 6. SOLDERING

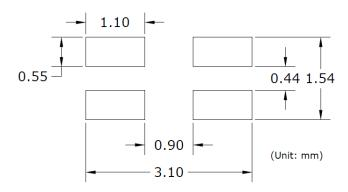
• Recommended Reflow Soldering Condition(Lead-free Solder)



• Recommended Hand Soldering Condition

Temperature	350°C Max		
Soldering Time	3sec Max		

• Recommended Soldering Pad Pattern



- \* This LED is designed to be reflow soldered on to a PCB. If dip soldered, Multi Color cannot guarantee its reliability.
- \* Reflow soldering must not be performed more than twice. Hand soldering must not be performed more than once.
- \* Avoid rapid cooling. Ramp down the temperature gradually from the peak temperature.
- \* Nitrogen reflow soldering is recommended. Air flow soldering conditions can cause optical degradation, caused by heat and/or atmosphere.
- \* Repairing should not be done after the LEDs have been soldered. When repairing is unavoidable, a double-heat soldering iron should be used.

It should be confirmed beforehand whether the characteristics of the LEDs will or will not be damaged by repairing.

- \* When soldering, do not apply stress to the LED while the LED is hot.
- \* This product can differ in optical characteristics depending on the number of reflow cycles.

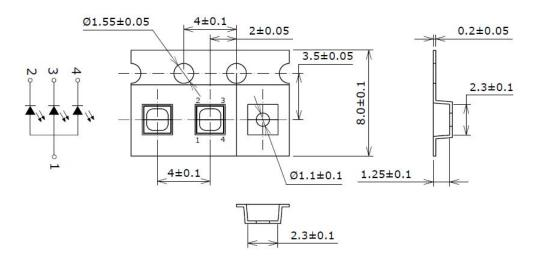
  In a single display, only LEDs with same number of reflow cycles should be used regardless of the application type, such as rental and/or permanent installations.



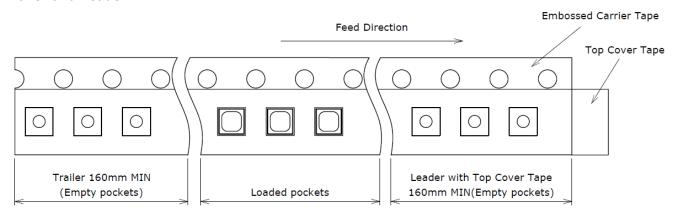
Hangzhou Multi-Color Optoelectronics Co., Ltd Address: No. 300, The 10<sup>th</sup> Avenue, East HETZ, Hangzhou, China **Tel**: 0571-86708389 Fax: 0571-86708340 Web: www.mc-oe.com

### 7. TAPE AND REEL DIMENSIONS

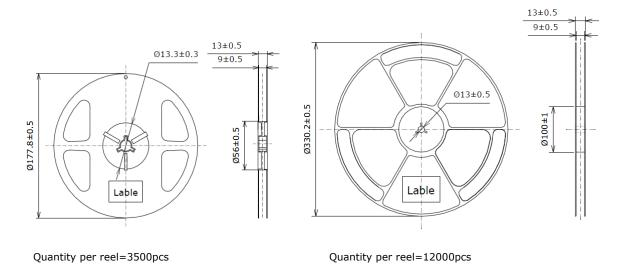
Tape: (Unit: mm)



Trailer and Leader:



#### Reel:





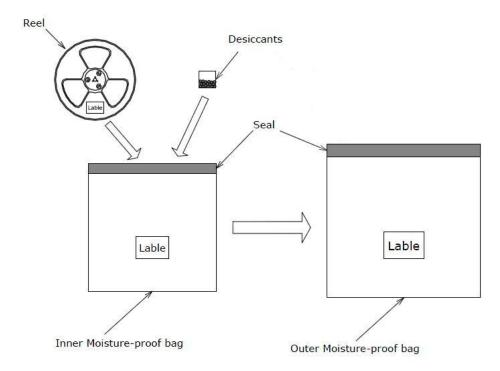
Hangzhou Multi-Color Optoelectronics Co., Ltd Address: No. 300, The 10<sup>th</sup> Avenue, East HETZ, Hangzhou, China

**Tel**: 0571-86708389 Fax: 0571-86708340 Web: www.mc-oe.com

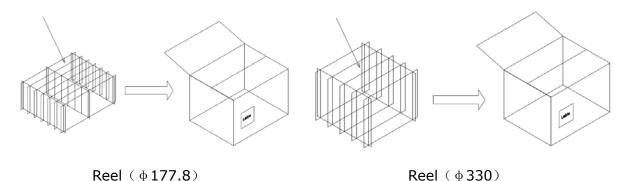
#### 8. PACKAGING - TAPE & REEL

Reels are shipped with desiccants in heat-sealed inner moisture-proof bags.

Inner moisture-proof bags are shipped in heat-sealed outer moisture-proof bags.



Outer moisture-proof bags are packed in cardboard boxes with corrugated partitions.



\* The Label shows: P/O NO., TYPE, QTY, IV, VF, WLD.

- \* Products shipped on tape and reel are packed in moisture-proof bag. They are shipped in cardboard boxes to protect them from external forces during transportation.
- $\ensuremath{^{*}}$  Do not drop or shock the box. It may damage the products.
- \* Do not expose to water, the box is not water-resistant.
- \* Using an original packaging material or equivalent in transit is recommended.

#### Hangzhou Multi-Color Optoelectronics Co., Ltd

Address: No. 300, The 10<sup>th</sup> Avenue, East HETZ, Hangzhou, China

#### 9. STORAGE CONDITIONS

•Before opening the package, must check if the package bag is well packaged or damaged.

If the package is damaged, please return back to Multi-Color.

•After opening the package:

After this bag is opened, devices that will be subjected to infrared reflow, vapor-phase reflow, or equivalent processing Must be:

- a) Mounted within 24 hours at factory condition of  $\leq 30^{\circ}\text{C}$  /60%RH.
- b) If unused LEDs remain, please return these LEDs back to Multi-Color.
- •The LEDs must be used within 6 months.

The LEDs should be kept at less than 30°C and less than 60%RH.

#### 10. STATIC ELECTRICITY

• Static electricity or surge voltage damages the LEDs.

It is recommended that a wrist band or an anti-electrostatic glove be used when handing the LEDs.

• All devices equipment and machinery must be properly grounded. It is recommended that precautions be taken against surge voltage to the equipment that mounts the LEDs.