

# MULTI-COLOR SPECIFICATION FOR SMD 2727BSA

# MC-S2727BSA

- FEATURES: Size (mm):2.7×2.8×2.5
  - Surface not reflective
  - High Luminous Intensity
  - High reliability
  - Good UV resistance performance
  - Pb-free Reflow soldering Application
  - RoHS Compliant



# 1. SPECIFICATIONS

#### 1.1 Absolute Maximum Ratings (Ta=25°C)

Item	Symbol	Ab	solute Maximum Ra	Unit	
Item	Symbol	Red	Green	Blue	Unit
Forward Current	$I_{F}$	30	30	30	mA
Pulse Forward Current	$\mathrm{I}_{\mathrm{FP}}$	100	100	100	mA
Reverse Voltage	V <sub>R</sub>	5	5	5	V
Power dissipation	PD	62.4	99.9	100.5	mW
Operating Temperature	T <sub>opr</sub>	-30 to +85	-30 to +85	-30 to +85	°C
Storage Temperature	$T_{stg}$	-40 to +100	-40 to +100	-40 to +100	°C

\*  $I_{\mbox{\tiny FP}}$  conditions with pulse width  ${\leq}10\mbox{ms}$  and duty cycle  ${\leq}10\%.$ 

#### 1.2 Optical and Electrical Characteristics (Ta=25°C)

Item	Cumbol	Condition	Red		Green		Blue		Linit
Symbo	Symbol	Condition	Min	Max	Min	Max	Min	Max	Unit
Forward Voltage	V <sub>F</sub>	I <sub>F</sub> =20mA	1.75	2.45	2.6	3.5	2.75	3.65	V
Reverse Current	I <sub>R</sub>	V <sub>R</sub> =5V		1		1		1	μA
Wayalanath	,	I _ 20m A	615	630	515	535	460	480	
Wavelength	λ <sub>D</sub>	I <sub>F</sub> =20mA	3nm p	er Bin	3nm p	oer Bin	3nm p	oer Bin	nm
	т	I _ 20m A	300	550	650	1000	100	180	mad
Luminous Intensity	$Iminous Intensity I_V I_F=20mA$	$I_F = 20 \text{mA}$	Тур.	450	Тур	. 800	Тур.	140	mcd

\* Each Bin:  $I_V(Max)$ : $I_V(Min) \le 1.2$ .

\* Tolerance of measurements of the Forward Voltage is  $\pm 0.05$ V.

 $\ast$  Tolerance of measurements of the Luminous Intensity is ±5%.

\* Tolerance of measurements of the Wavelength is  $\pm 0.5$ nm.



# 2. RELIABILITY

#### 2.1 Test Items and Results

Test Item	Standard Test Method	Test Conditions	Test Duration	Units Failed/Tested
Resistance to Soldering Heat (Reflow Soldering)	JEITA ED-4701 300 301	Tsld=260°C,10sec. Precondition:30°C 70%RH,168hrs	2times	0/100
Temperature Cycle		-65°C~150°C 15min. 15min. (30min./cycle)	200cycles	0/100
Temperature Cycle	JEITA ED-4701 100 105	-40°C~25°C~100°C~25°C 30min. 5min. 30min. 5min	100cycles	0/100
Moisture Resistance (Cyclic)	JEITA ED-4701 200 203	25°C~65°C~-10°C 90%RH, 24hr per cycle	10cycles	0/100
High Temperature Storage	JEITA ED-4701 200 201	Ta=100°C	500hrs	0/100
Temperature Humidity Storage		Ta=85°C,RH=85%	500hrs	0/100
Low Temperature Storage	JEITA ED-4701 200 202	Ta=-40°C	500hrs	0/100
Room Temperature Operating Life		Ta=25°C, $I_F=15$ mA	1000hrs	0/10
Temperature Humidity Operating Life		Ta=85°C,RH=85% I <sub>F</sub> =15mA	500hrs	0/10
Low Temperature Operating Life		Ta=-30°C, I <sub>F</sub> =15mA	1000hrs	0/10

NOTES:

Measurements are performed after allowing the LEDs to return to room temperature.

#### 2.2 Criteria for Judging Damage

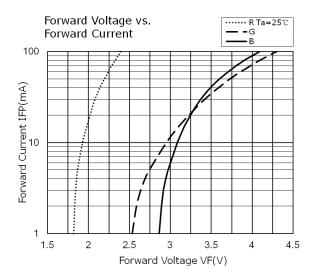
Itom	Cumbol	Test Conditions		Judgement
Item	Item Symbol		Min.	Max.
Forward Voltage	V <sub>F</sub>	$I_F = 20 mA$	-	U.S.L.×1.1
Reverse Current	I <sub>R</sub>	$V_R = 5V$	-	U.S.L.×2.0
Luminous Intensity	Iv	I <sub>F</sub> =20mA	L.S.L. ×0.8	-

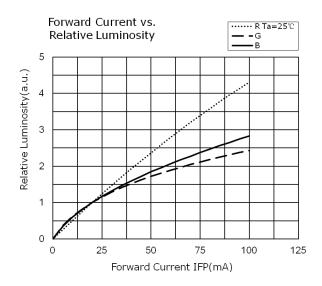
U.S.L.: Upper Standard Level L.S.L.: Lower Standard Level

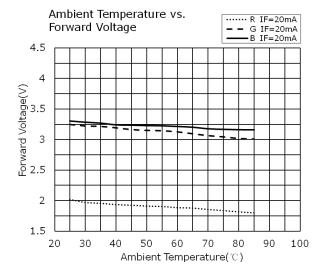


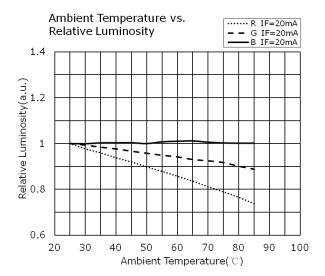
# 3. TYPICAL ELECTRICAL CHARACTERISTICS CURVES

All characteristics shown are for reference only and are not guaranteed.





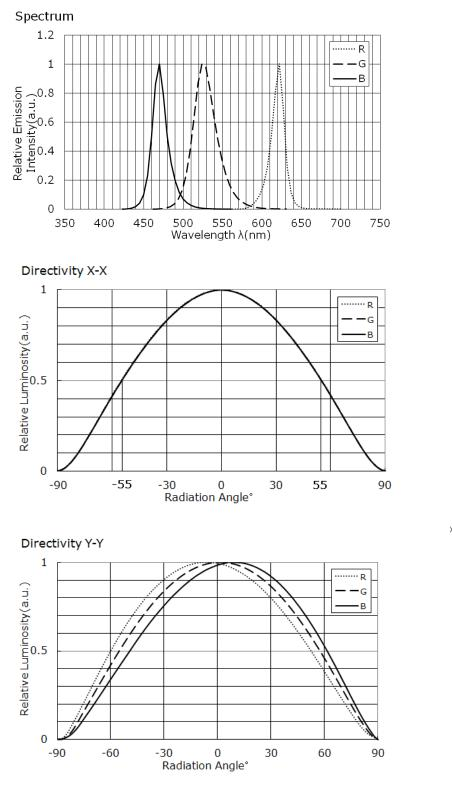


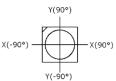




#### 4. TYPICAL OPTICAL CHARACTERISTICS CURVES

All characteristics shown are for reference only and are not guaranteed.





\* Monochromatic Relative Intensity Profile was controlled  ${\leq}{\pm}10\%$ 

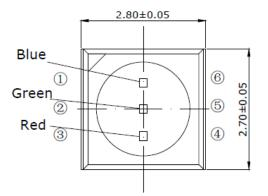
\* RGB Relative Intensity Profile was controlled  $\leq \pm 5\%$ 

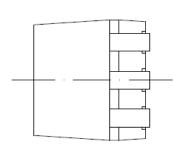


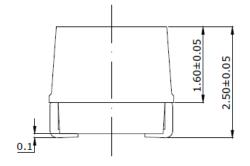
# 5. OUTLINE DIMENSIONS AND MATERIALS

This product complies with RoHS Directive.

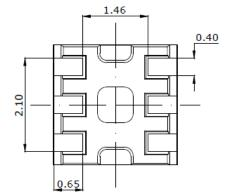
(Unit: mm, Tolerance: ±0.2)

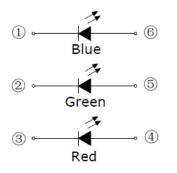






Item	Description	
Package Materials	Black Heat-Resistant Polymer	
Package Upper Surface Color	Black	
Encapsulating Resin Materials	Epoxy Resin(With diffuser)	
Electrodes Materials	Ag-plated Copper Alloy	



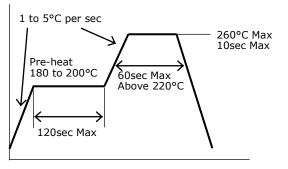


 $\ast$  Without special mark, the tolerance standard of 0.2mm is adopted.

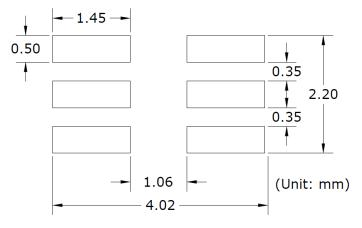


#### 6. SOLDERING

• Recommended Reflow Soldering Condition(Lead-free Solder)



• Recommended Soldering Pad Pattern



• Recommended Hand Soldering Condition

Temperature	350°C Max		
Soldering Time	3sec Max		

- \* This LED is designed to be reflow soldered on to a PCB. If dip soldered, Multi Color cannot guarantee its reliability.
- \* Reflow soldering must not be performed more than twice. Hand soldering must not be performed more than once.
- \* Avoid rapid cooling. Ramp down the temperature gradually from the peak temperature.
- \* Nitrogen reflow soldering is recommended. Air flow soldering conditions can cause optical degradation, caused by heat and/or atmosphere.
- \* Repairing should not be done after the LEDs have been soldered. When repairing is unavoidable, a double-heat soldering iron should be used.

It should be confirmed beforehand whether the characteristics of the LEDs will or will not be damaged by repairing.

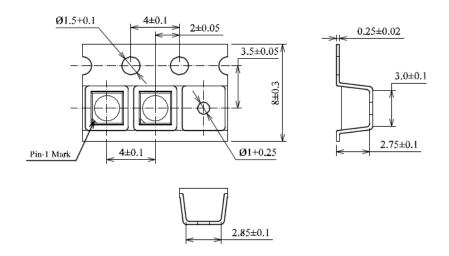
- \* When soldering, do not apply stress to the LED while the LED is hot.
- \* This product can differ in optical characteristics depending on the number of reflow cycles.

In a single display, only LEDs with same number of reflow cycles should be used regardless of the application type, such as rental and/or permanent installations.

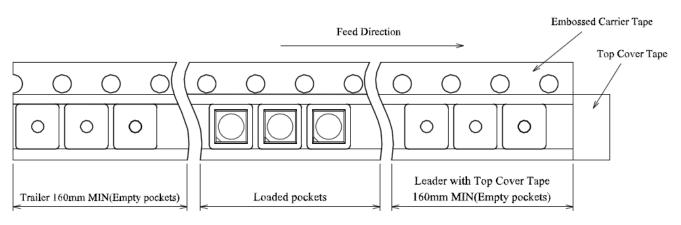
# 7. TAPE AND REEL DIMENSIONS

#### Tape:

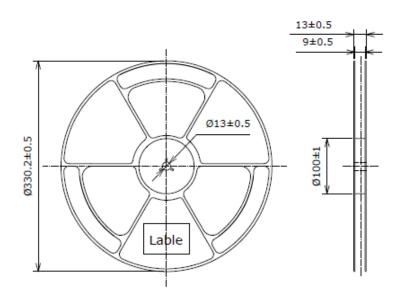
(Unit: mm)



Trailer and Leader:



Reel:



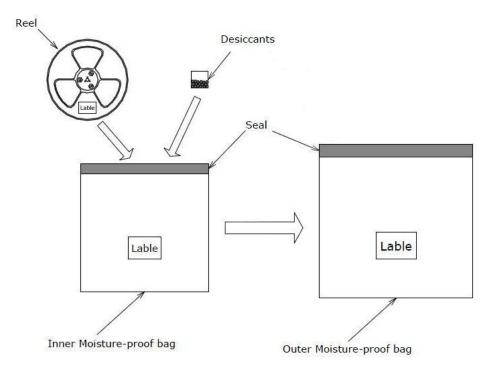
Quantity per reel=5000pcs



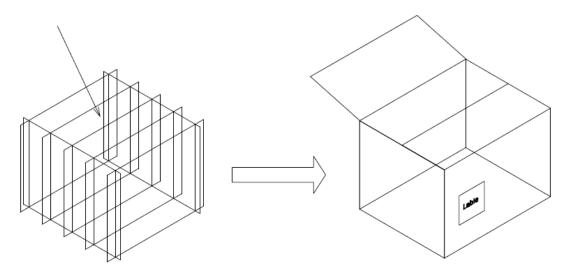
#### 8. PACKAGING – TAPE & REEL

Reels are shipped with desiccants in heat-sealed inner moisture-proof bags.

Inner moisture-proof bags are shipped in heat-sealed outer moisture-proof bags.



Outer moisture-proof bags are packed in cardboard boxes with corrugated partitions.



- \* The Label shows: P/O NO., TYPE, QTY, IV, VF, WLD, BATCH CODE.
- \* Products shipped on tape and reel are packed in moisture-proof bag.
- They are shipped in cardboard boxes to protect them from external forces during transportation.
- \* Do not drop or shock the box. It may damage the products.
- \* Do not expose to water, the box is not water-resistant.
- \* Using an original packaging material or equivalent in transit is recommended.



#### 9. STORAGE CONDITIONS

•Before opening the package, must check if the package bag is well packaged or damaged.

If the package is damaged, please return back to Multi-Color.

•After opening the package:

After this bag is opened, devices that will be subjected to infrared reflow, vapor-phase reflow, or equivalent processing Must be:

a) Mounted within 24 hours at factory condition of  $\leq$  30°C /60%RH.

b) If unused LEDs remain, please return these LEDs back to Multi-Color.

•The LEDs must be used within 6 months.

The LEDs should be kept at less than 30°C and less than 60%RH.

# **10. STATIC ELECTRICITY**

• Static electricity or surge voltage damages the LEDs.

It is recommended that a wrist band or an anti-electrostatic glove be used when handing the LEDs.

• All devices equipment and machinery must be properly grounded. It is recommended that precautions be taken against surge voltage to the equipment that mounts the LEDs.