

Hangzhou Multi-Color Optoelectronics Co., Ltd Address: No. 300, The 10<sup>th</sup> Avenue, East HETZ, Hangzhou, China

**Tel**: 0571-86708389 Fax: 0571-86708340 Web: www.mc-oe.com

# SMD 2121 Black Frame MC-S2121BHA

# 1. SPECIFICATIONS

# 1.1 Absolute Maximum Ratings (Ta=25°C)

Item	Symbol	Ab	Unit		
		Red	Green	Blue	Offic
Forward Current	$I_{F}$	30	30	30	mA
Pulse Forward Current	$I_{FP}$	100	100	100	mA
Reverse Voltage	$V_R$	5	5	5	V
Power dissipation	P <sub>D</sub>	66.3	99.6	99.6	mW
Operating Temperature	T <sub>opr</sub>	-30 to +85	-30 to +85	-30 to +85	°C
Storage Temperature	T <sub>stg</sub>	-40 to +100	-40 to +100	-40 to +100	°C

<sup>\*</sup>  $I_{\mbox{\tiny FP}}$  conditions with pulse width  $\leq 10 \mbox{ms}$  and duty cycle  $\leq 10 \%$ .

# 1.2 Optical and Electrical Characteristics (Ta=25°C)

Item Symbol	Cumbal	Condition	Red		Green		Blue		Unit
	Буппрог		Min	Max	Min	Max	Min	Max	Offic
		R I <sub>F</sub> =20mA							
Forward Voltage	$V_{\scriptscriptstyle F}$	G I <sub>F</sub> =10mA	1.75	2.45	2.75	3.45	2.75	3.45	V
		B I <sub>F</sub> =10mA							
Reverse Current	$I_R$	V <sub>R</sub> =5V		1		1		1	μΑ
Wavelength	$\lambda_D$ G $I_F=1$	R I <sub>F</sub> =20mA	618	627	521	530	462	474	
		G I <sub>F</sub> =10mA							nm
		B I <sub>F</sub> =10mA	3nm per Bin		3nm per Bin		3nm per Bin		
Luminous Intensity	I <sub>V</sub>	R I <sub>F</sub> =20mA	270	410	200	350	45	70	
		G I <sub>F</sub> =10mA	Typ.340		Тур.280		Тур.55		mcd
		B I <sub>F</sub> =10mA							

<sup>\*</sup> A: Not Reflective Surface.

<sup>\*</sup> Each Bin:  $I_V(Max):I_V(Min) \le 1.2$ .

<sup>\*</sup> Tolerance of measurements of the Forward Voltage is  $\pm 0.05$ V.

<sup>\*</sup> Tolerance of measurements of the Luminous Intensity is  $\pm 5\%$ .

<sup>\*</sup> Tolerance of measurements of the Wavelength is  $\pm 0.5$ nm.



Hangzhou Multi-Color Optoelectronics Co., Ltd Address: No. 300, The 10<sup>th</sup> Avenue, East HETZ, Hangzhou, China Tel: 0571-86708389 Fax: 0571-86708340 Web: www.m Web: www.mc-oe.com

# 2. RELIABILITY

# 2.1 Test Items and Results

Test Item	Standard Test Method	Test Conditions	Test Duration	Units Failed/Tested
Resistance to Soldering Heat (Reflow Soldering)	JEITA ED-4701 300 301	Tsld=260°C,10sec. Precondition:30°C 70%RH,168hrs	2times	0/100
Temperature Cycle		-65°C~150°C 15min. 15min. (30min./cycle)	200cycles	0/100
Temperature Cycle	JEITA ED-4701 100 105	-40°C~25°C~100°C~25°C 30min. 5min. 30min. 5min	100cycles	0/100
Moisture Resistance (Cyclic)	JEITA ED-4701 200 203	25°C~65°C~-10°C 90%RH, 24hr per cycle	10cycles	0/100
High Temperature Storage	JEITA ED-4701 200 201	Ta=100°C	500hrs	0/100
Temperature Humidity Storage		Ta=85°C,RH=85%	500hrs	0/100
Low Temperature Storage	JEITA ED-4701 200 202	Ta=-40°C	500hrs	0/100
Room Temperature Operating Life		Ta=25°C, I <sub>F</sub> =15mA	1000hrs	0/10
Temperature Humidity Operating Life		$Ta=85^{\circ}C,RH=85\%$ $I_F=15mA$	500hrs	0/10
Low Temperature Operating Life		Ta=-30°C, I <sub>F</sub> =15mA	1000hrs	0/10

NOTES:

Measurements are performed after allowing the LEDs to return to room temperature.

# 2.2 Criteria for Judging Damage

Thoma	Item Symbol	Test Conditions	Criteria for Judgement		
rtem		rest Conditions	Min.	Max.	
		R I <sub>F</sub> =20mA			
Forward Voltage	$V_{F}$	G I <sub>F</sub> =10mA	-	U.S.L.×1.1	
		B I <sub>F</sub> =10mA			
Reverse Current	$I_R$	V <sub>R</sub> =5V	-	U.S.L.×2.0	
		R I <sub>F</sub> =20mA			
Luminous Intensity	$I_{V}$	G I <sub>F</sub> =10mA	L.S.L. ×0.8	-	
		B I <sub>F</sub> =10mA			

U.S.L.: Upper Standard Level

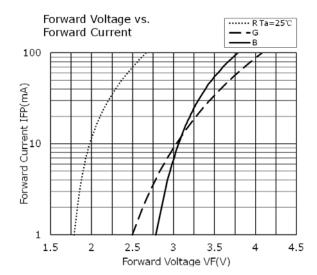
L.S.L.: Lower Standard Level

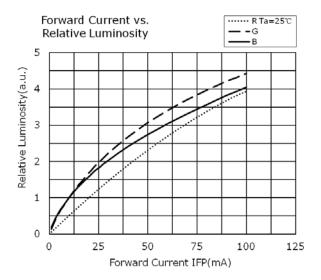


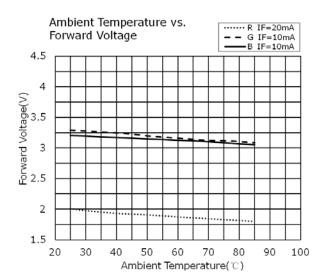
Address: No. 300, The 10<sup>th</sup> Avenue, East HETZ, Hangzhou, China

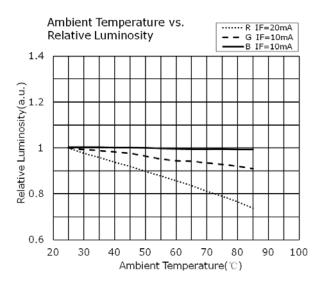
# 3. TYPICAL ELECTRICAL CHARACTERISTICS CURVES

All characteristics shown are for reference only and are not guaranteed.







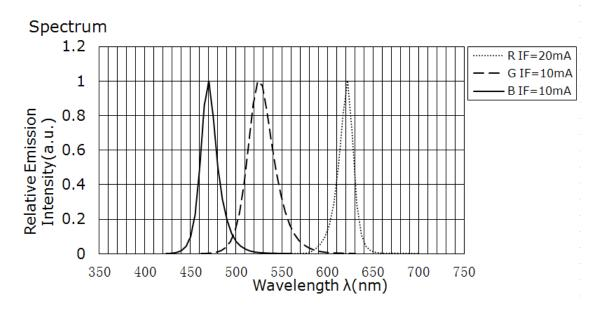


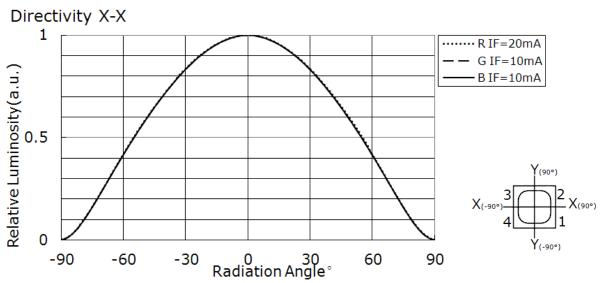


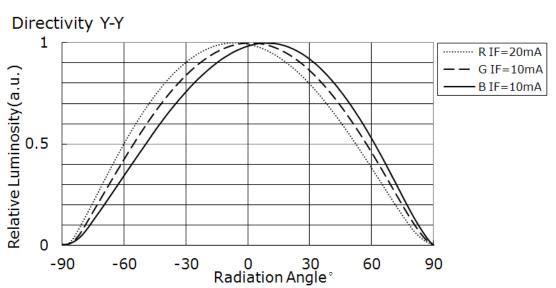
Address: No. 300, The 10<sup>th</sup> Avenue, East HETZ, Hangzhou, China

# 4. TYPICAL OPTICAL CHARACTERISTICS CURVES

All characteristics shown are for reference only and are not guaranteed.







(Unit: mm, Tolerance: ±0.2)

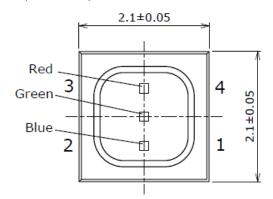


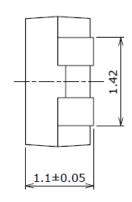
Hangzhou Multi-Color Optoelectronics Co., Ltd Address: No. 300, The 10<sup>th</sup> Avenue, East HETZ, Hangzhou, China Tel: 0571-86708389 Fax: 0571-86708340 Web: www.m

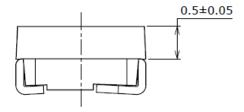
Web: www.mc-oe.com

# 5. OUTLINE DIMENSIONS AND MATERIALS

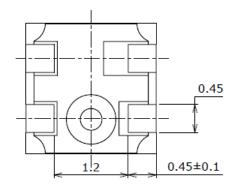
This product complies with RoHS Directive.

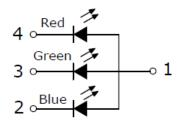






Item	Description	
Package Materials	Black Heat-Resistant Polymer	
Package Upper Surface	Black	
Color		
Encapsulating Resin	Epoxy Resin(With diffuser)	
Materials	Epoxy Resin(with diliuser)	
Electrodes Materials	Ag-plated Copper Alloy	



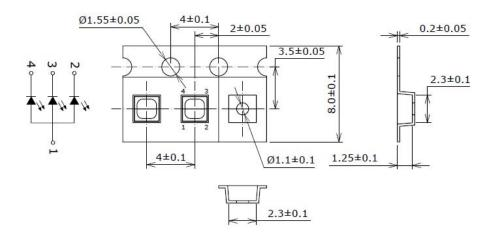


Hangzhou Multi-Color Optoelectronics Co., Ltd Address: No. 300, The 10<sup>th</sup> Avenue, East HETZ, Hangzhou, China

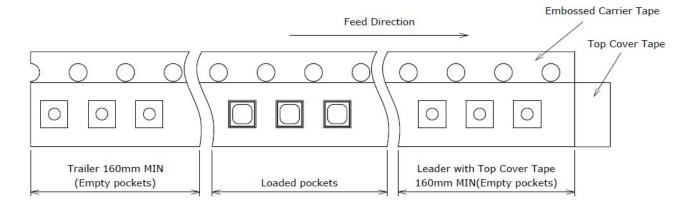
**Tel**: 0571-86708389 Fax: 0571-86708340 Web: www.mc-oe.com

# 6. TAPE AND REEL DIMENSIONS

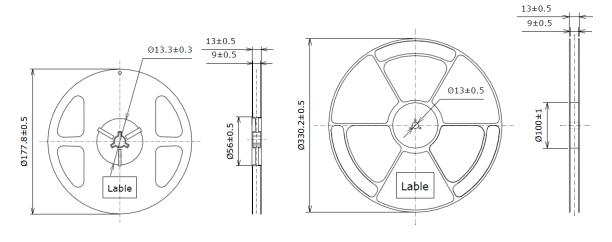
Tape: (Unit: mm)



### Trailer and Leader:



#### Reel:



Quantity per reel=3500pcs

Quantity per reel=14000pcs



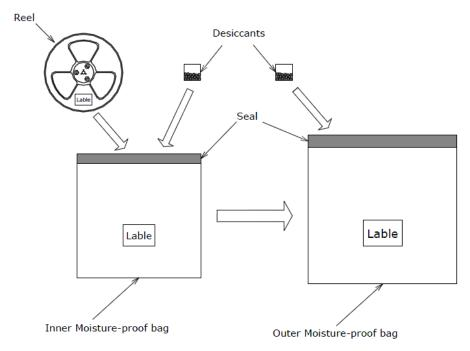
Hangzhou Multi-Color Optoelectronics Co., Ltd Address: No. 300, The 10<sup>th</sup> Avenue, East HETZ, Hangzhou, China

**Tel**: 0571-86708389 **Fax:** 0571-86708340 Web: www.mc-oe.com

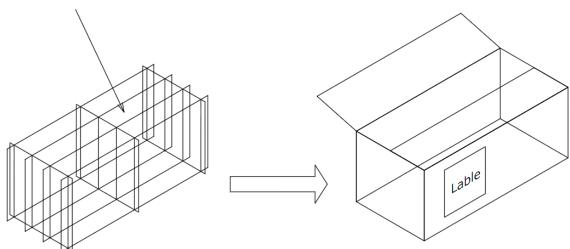
# 7. PACKAGING - TAPE & REEL

Reels are shipped with desiccants in heat-sealed inner moisture-proof bags.

Inner moisture-proof bags are shipped with desiccants in heat-sealed outer moisture-proof bags.



Outer moisture-proof bags are packed in cardboard boxes with corrugated partitions.



- \* The Label shows: P/O NO., TYPE, QTY, IV, VF, WLD.
- \* Products shipped on tape and reel are packed in moisture-proof bag. They are shipped in cardboard boxes to protect them from external forces during transportation.
- $\ensuremath{^{*}}$  Do not drop or shock the box. It may damage the products.
- \* Do not expose to water, the box is not water-resistant.
- $\ensuremath{^*}$  Using an original packaging material or equivalent in transit is recommended.

## Hangzhou Multi-Color Optoelectronics Co., Ltd

Address: No. 300, The 10<sup>th</sup> Avenue, East HETZ, Hangzhou, China

## 8. MOISTURE PROOF PACKAGE

- When moisture is absorbed into the SMT package it may vaporize and expand during soldering. There is a possibility that this can cause exfoliation of the contacts and damage the optical characteristics of the LEDs. For this reason, the moisture proof package is used to keep moisture to a minimum in the package.
- The moisture proof package is made absorbent material (silica gel desiccants) is inserted into the aluminium moisture proof bag.
- The silica gel desiccants change from blue to red if moisture had penetrated bags.

## 9. STORAGE CONDITIONS

• Before opening the package:

The LEDs should be kept at 30°C or less and 60%RH or less.

The LEDs should be used within 6 months.

When storing the LEDs, moisture proof packaging with absorbent material (silica gel desiccants) is recommended.

• After opening the package:

After this bag is opened, devices that will be subjected to infrared reflow, vapor-phase reflow, or equivalent processing Must be:

- a) Mounted within 12 hours at factory condition of ≤30°C /60%RH.
- b) If unused LEDs remain, they should be stored in the moisture proof packages, such as sealed containers with packages of moisture absorbent material (silica gel desiccants). It is also recommended to return the LEDs to the original moisture proof bag and to reseal the moisture proof bag again. Stored at ≤20%RH.
- If the moisture absorbent material (silica gel desiccants) has faded away or the LEDs have exceeded the storage time, baking treatment should be performed using the following condition. Baking treatment: more than 24 hours at 85±5°C and<10%RH.
- Please avoid rapid transitions in ambient temperature, especially in high humidity environments where condensation can occur.

## 10.STATIC ELECTRICITY

- Static electricity or surge voltage damages the LEDs.
   It is recommended that a wrist band or an anti-electrostatic glove be used when handing the LEDs.
- All devices equipment and machinery must be properly grounded. It is recommended that precautions be taken against surge voltage to the equipment that mounts the LEDs.