

Hangzhou Multi-Color Optoelectronics Co., Ltd Address: No. 300, The 10th Avenue, East HETZ, Hangzhou, China

Tel: 0571-86708389 Fax: 0571-86708340 Web: www.mc-oe.com

SMD 5050 White Frame MC-S5050WHJ

1. SPECIFICATIONS

1.1 Absolute Maximum Ratings (Ta=25°C)

Item	Symbol	Ab	Unit		
		Red	Green	Blue	Offic
Forward Current	I_{F}	30	30	30	mA
Pulse Forward Current	I_{FP}	100	100	100	mA
Reverse Voltage	V _R	5	5	5	V
Power dissipation	P _D	62.4	99.9	100.5	mW
Operating Temperature	T _{opr}	-30 to +85	-30 to +85	-30 to +85	°C
Storage Temperature	T _{stg}	-40 to +100	-40 to +100	-40 to +100	°C

^{*} $I_{\mbox{\tiny FP}}$ conditions with pulse width $\leq 10 \mbox{ms}$ and duty cycle $\leq 10 \%$.

1.2 Optical and Electrical Characteristics (Ta=25°C)

Thomas	Item Symbol	Condition	Red		Green		Blue		Unit
rtem			Min	Max	Min	Max	Min	Max	Offic
Forward Voltage	V_{F}	I _F =20mA	1.75	2.45	2.75	3.65	2.75	3.65	V
Reverse Current	I_R	V _R =5V		1		1		1	μΑ
Wavelength λ_D	I _F =20mA	617	627	515	535	460	480	nm	
		Λ _D I _F =20IIIA		er Bin	5nm p	oer Bin	5nm p	er Bin	nm
Luminous Intensity	I _V	I _F =20mA	Тур.800		Typ.1500		Typ.250		mcd

^{*} Each Bin: $I_V(Max):I_V(Min) \le 1.3$.

^{*} Tolerance of measurements of the Forward Voltage is ± 0.05 V.

^{*} Tolerance of measurements of the Luminous Intensity is $\pm 5\%$.

^{*} Tolerance of measurements of the Wavelength is ± 0.5 nm.



Hangzhou Multi-Color Optoelectronics Co., Ltd Address: No. 300, The 10th Avenue, East HETZ, Hangzhou, China Tel: 0571-86708389 Fax: 0571-86708340 Web: www.m Web: www.mc-oe.com

2. RELIABILITY

2.1 Test Items and Results

Test Item	Standard Test Method	Test Conditions	Test Duration	Units Failed/Tested
Resistance to Soldering Heat (Reflow Soldering)	JEITA ED-4701 300 301	Tsld=260°C,10sec. Precondition:30°C 70%RH,168hrs	2times	0/100
Temperature Cycle		-65°C~150°C 15min. 15min. (30min./cycle)	200cycles	0/100
Temperature Cycle	JEITA ED-4701 100 105	-40°C~25°C~100°C~25°C 30min. 5min. 30min. 5min	100cycles	0/100
Moisture Resistance (Cyclic)	JEITA ED-4701 200 203	25°C~65°C~-10°C 90%RH, 24hr per cycle	10cycles	0/100
High Temperature Storage	JEITA ED-4701 200 201	Ta=100°C	500hrs	0/100
Temperature Humidity Storage		Ta=85°C,RH=85%	500hrs	0/100
Low Temperature Storage	JEITA ED-4701 200 202	Ta=-40°C	500hrs	0/100
Room Temperature Operating Life		Ta=25°C, I _F =15mA	1000hrs	0/10
Temperature Humidity Operating Life		$Ta=85^{\circ}C,RH=85\%$ $I_F=15mA$	500hrs	0/10
Low Temperature Operating Life		Ta=-30°C, I _F =15mA	1000hrs	0/10

NOTES:

Measurements are performed after allowing the LEDs to return to room temperature.

2.2 Criteria for Judging Damage

Item	Cumbal	Test Conditions	Criteria for Judgement		
Item	Symbol	rest conditions	Min.	Max.	
Forward Voltage	V_{F}	I _F =20mA	-	U.S.L.×1.1	
Reverse Current	I_R	V _R =5V	-	U.S.L.×2.0	
Luminous Intensity	I_{V}	I _F =20mA	L.S.L. ×0.8	-	

U.S.L.: Upper Standard Level L.S.L.: Lower Standard Level

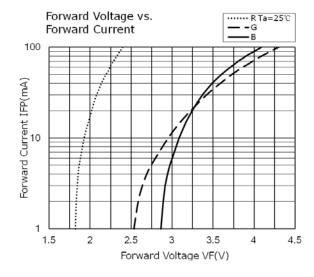


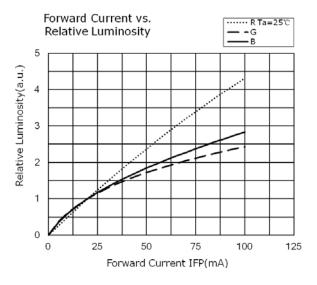
Address: No. 300, The 10th Avenue, East HETZ, Hangzhou, China

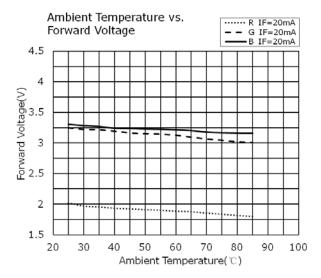
Tel: 0571-86708389 Fax: 0571-86708340 Web: www.mc-oe.com

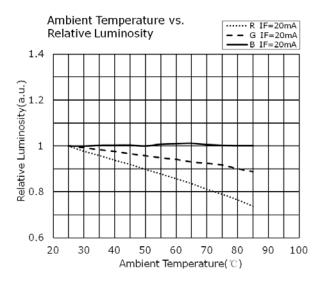
3. TYPICAL ELECTRICAL CHARACTERISTICS CURVES

All characteristics shown are for reference only and are not guaranteed.









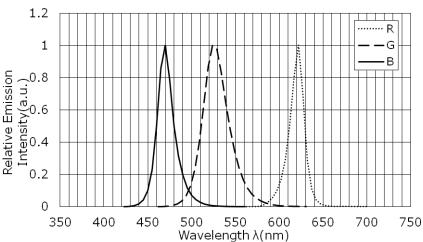


Tel: 0571-86708389 Fax: 0571-86708340 Web: www.mc-oe.com

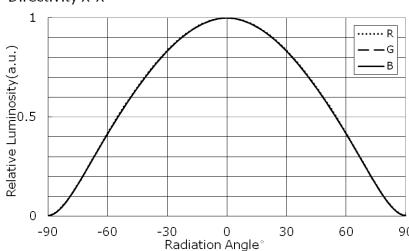
4. TYPICAL OPTICAL CHARACTERISTICS CURVES

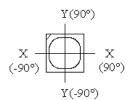
All characteristics shown are for reference only and are not guaranteed.

Spectrum

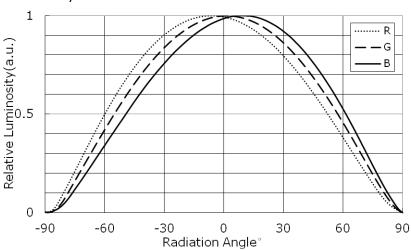


Directivity X-X





Directivity Y-Y



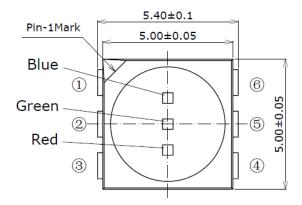
(Unit: mm, Tolerance: ±0.2)

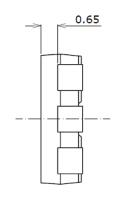
Hangzhou Multi-Color Optoelectronics Co., Ltd Address: No. 300, The 10th Avenue, East HETZ, Hangzhou, China Tel: 0571-86708389 Fax: 0571-86708340 Web: www.m

Web: www.mc-oe.com

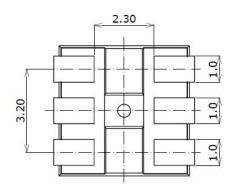
5. OUTLINE DIMENSIONS AND MATERIALS

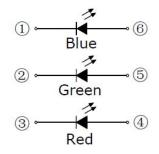
This product complies with RoHS Directive.











Item	Description	
Package Materials	White Heat-Resistant Polymer	
Package Upper Surface	Black	
Color	DIdCK	
Encapsulating Resin	Enougy Desig(With diffuser)	
Materials	Epoxy Resin(With diffuser)	
Electrodes Materials	Ag-plated Copper Alloy	

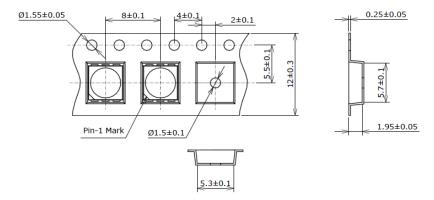


Hangzhou Multi-Color Optoelectronics Co., Ltd Address: No. 300, The 10th Avenue, East HETZ, Hangzhou, China

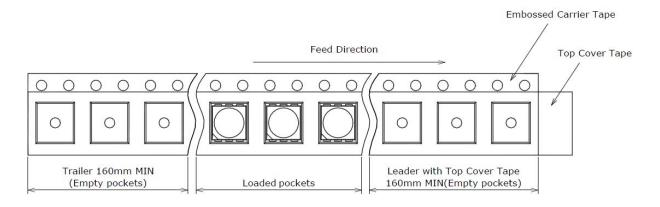
Tel: 0571-86708389 Fax: 0571-86708340 Web: www.mc-oe.com

6. TAPE AND REEL DIMENSIONS

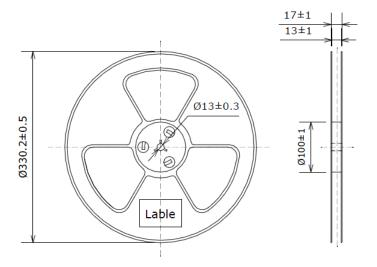
Tape: (Unit: mm)



Trailer and Leader:



Reel:



Quantity per reel=3500pcs

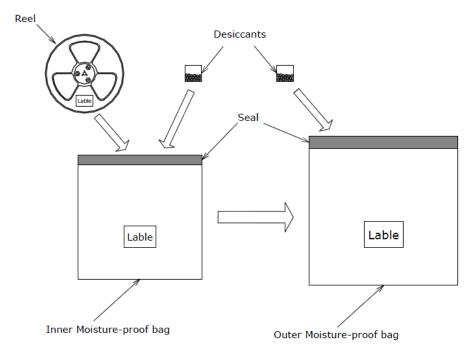
Hangzhou Multi-Color Optoelectronics Co., Ltd Address: No. 300, The 10th Avenue, East HETZ, Hangzhou, China

Tel: 0571-86708389 Fax: 0571-86708340 Web: www.mc-oe.com

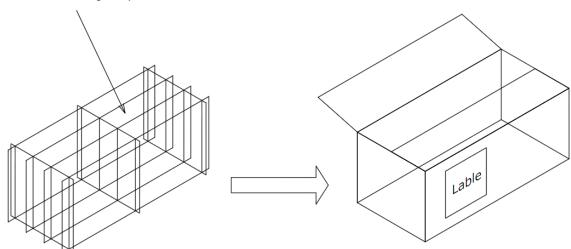
7. PACKAGING - TAPE & REEL

Reels are shipped with desiccants in heat-sealed inner moisture-proof bags.

Inner moisture-proof bags are shipped with desiccants in heat-sealed outer moisture-proof bags.



Outer moisture-proof bags are packed in cardboard boxes with corrugated partitions.



- * The Label shows: P/O NO., TYPE, QTY, IV, VF, WLD.
- * Products shipped on tape and reel are packed in moisture-proof bag.
 - They are shipped in cardboard boxes to protect them from external forces during transportation.
- * Do not drop or shock the box. It may damage the products.
- * Do not expose to water, the box is not water-resistant.
- * Using an original packaging material or equivalent in transit is recommended.

Hangzhou Multi-Color Optoelectronics Co., Ltd

Address: No. 300, The 10th Avenue, East HETZ, Hangzhou, China

Tel: 0571-86708389 Fax: 0571-86708340 Web: <u>www.mc-oe.com</u>

8. MOISTURE PROOF PACKAGE

- When moisture is absorbed into the SMT package it may vaporize and expand during soldering. There is a possibility that this can cause exfoliation of the contacts and damage the optical characteristics of the LEDs. For this reason, the moisture proof package is used to keep moisture to a minimum in the package.
- The moisture proof package is made absorbent material (silica gel desiccants) is inserted into the aluminium moisture proof baq.
- The silica gel desiccants change from blue to red if moisture had penetrated bags.

9. STORAGE CONDITIONS

• Before opening the package:

The LEDs should be kept at 30°C or less and 60%RH or less.

The LEDs should be used within 6 months.

When storing the LEDs, moisture proof packaging with absorbent material (silica gel desiccants) is recommended.

• After opening the package:

After this bag is opened, devices that will be subjected to infrared reflow, vapor-phase reflow, or equivalent processing Must be:

- a) Mounted within 12 hours at factory condition of ≤30°C /60%RH.
- b) If unused LEDs remain, they should be stored in the moisture proof packages, such as sealed containers with packages of moisture absorbent material (silica gel desiccants). It is also recommended to return the LEDs to the original moisture proof bag and to reseal the moisture proof bag again. Stored at ≤20%RH.
- If the moisture absorbent material (silica gel desiccants) has faded away or the LEDs have exceeded the storage time, baking treatment should be performed using the following condition. Baking treatment: more than 24 hours at 85±5°C and<10%RH.
- Please avoid rapid transitions in ambient temperature, especially in high humidity environments where condensation can occur.

10.STATIC ELECTRICITY

- Static electricity or surge voltage damages the LEDs.
 - It is recommended that a wrist band or an anti-electrostatic glove be used when handing the LEDs.
- All devices equipment and machinery must be properly grounded. It is recommended that precautions be taken against surge voltage to the equipment that mounts the LEDs.